navigator.

Friday, November 18th

2022 Midterm Voters: The Two Parties







What We Did: 2022 Midterm Voters Survey

The slides in this presentation are based on interviews with 5,013 registered voters who had already voted or planned to vote in the November election, with interviews conducted November 1st through November 14th.

Support for Democratic candidates and Republican candidates in elections for Governor, Senate, and the House of Representatives have been adjusted to reflect the actual expected results as of November 14th. The analysis aims to provide a new tool for Americans to understand what happened in the 2022 election, why it happened...and what's next.



Key Takeaways:

- Biden's approval ratings were negative among 2022 voters. But only two in five said he was a "significant" factor in their vote and even fewer who gave him lukewarm ratings said the same.
- Those who "somewhat" disapprove of Biden on the economy still went overwhelmingly for Democrats in the House and Senate.
- Persuasion was key: "winning swing" voters who clinched Democratic victories in tough races were largely moderates who disapproved of Biden but were persuaded to vote for Democrats.
- Voters were deterred by extremism. "MAGA Republicans," Marjorie Taylor Greene, and Donald Trump were deeply underwater in the 2022 electorate, particularly among "winning swing" and ticket-splitting voters.



Midterm Voters Held Broadly Negative Views of Biden's Job Performance, Especially on Crime, the Economy, and Immigration

"Winning swing" voters who voted for Democrats in key races gave Biden net positive marks on coronavirus (net +14 approve), abortion (+10), and health care (+3), but negative marks on the economy (net -41 approve), immigration (-27), and crime (-22).

Do you approve or disapprove of the way Joe Biden is handling his job as president?				•		Net Approve				. White		
	Approve	Not sure	Disapprove	Overall	Straight Dem	Winning Swing*	Straight Rep	Black	Hisp	Non- Coll	Coll+	AAPI
Overall	43		56	-13	+72	-30	-92	+63	+9	-37	-11	+9
Below is a list of issues. Please indicate whether you approve or disapprove of how Joe Biden is h					nandling each one.		Net Approve			Wł	nite	
	Approve	Not sure	Disapprove	Overall	Straight Dem	Winning Swing*	Straight Rep	Black	Hisp	<u>Wł</u> Non- Coll	Coll+	AAPI
The coronavirus pandemic	51	4	45	+6	+80	+14	-69	+62	+24	-15	+8	+43
Health care	46	5	49	-3	+72	+3	-76	+61	+13	-24	-2	+26
Abortion	42	8	50	-8	+62	+10	-75	+36	+10	-27	-3	+25
Crime	38	6	56	-18	+57	-22	-88	+44	-6	-37	-18	-1
The economy	36		62	-26	+46	-41	-92	+42	-14	-46	-24	-6
Immigration	34	7	59	-25	+46	-27	-91	+34	-7	-45	-25	-3

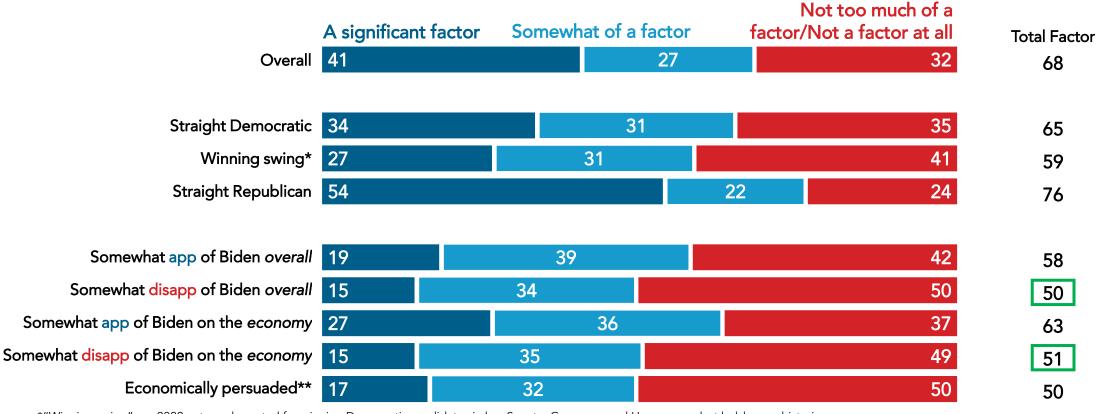
^{*&}quot;Winning swing" are 2022 voters who voted for winning Democratic candidates in key Senate, Governor, and House races but hold some historic non-Democratic behavior, including self-reported non-Biden voters in 2020 who often vote for Republicans. "Straight Democratic" and "straight Republican" voters are those who voted for either all Democrats or all Republicans in the elections available to them in 2022. Nationwide survey of 5,013 self-reported 2022 voters conducted November 1-November 14, 2022. Vote shares in House, Senate, and Governors' races are adjusted to reflect the estimates of the national popular vote as of November 14, 2022. For more info, visit navigatorresarch.org.



Just Two in Five Call Biden a "Significant Factor" in Vote; Those With Mixed Views of Him Even Less Likely to Say So

Just half of those who somewhat disapprove of Biden overall (50%) and on the economy (51%) said he was a factor in their vote.

How much of a factor is/was Joe Biden in thinking about your vote for Congress?



^{*&}quot;Winning swing" are 2022 voters who voted for winning Democratic candidates in key Senate, Governor, and House races but hold some historic non-Democratic behavior, including self-reported non-Biden voters in 2020 who often vote for Republicans. "Straight Democratic" and "straight Republican" voters are those who voted for either all Democrats or all Republicans in the elections available to them in 2022 **"Economically persuaded" voters disapprove of Biden's handling of the economy, but voted for at least one Democratic candidate. Nationwide survey of 5,013 self-reported 2022 voters conducted November 1-November 14, 2022. Vote shares in House, Senate, and Governors' races are adjusted to reflect the estimates of the national popular vote as of November 14, 2022. For more info, visit navigatorresarch.org.



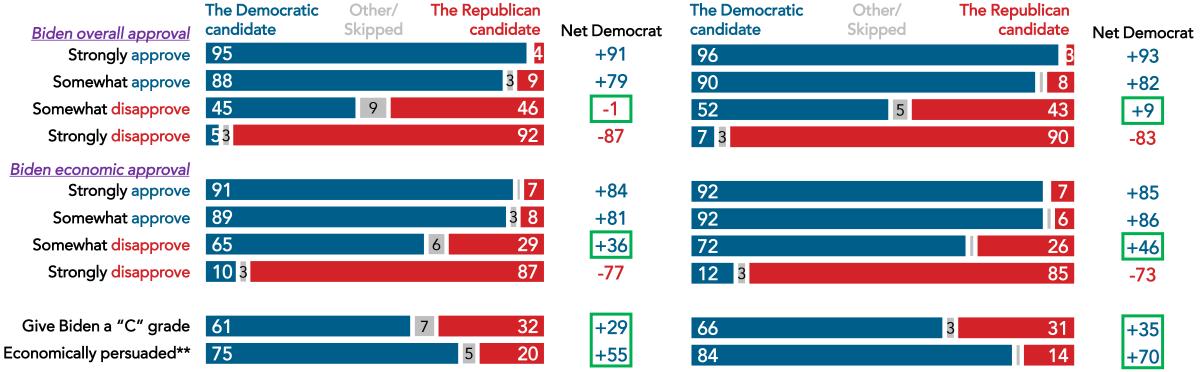
Lukewarm Biden Views Didn't Deter Voters from Democrats, Particularly Those Who Gave Him Tepid Economic Ratings

Voters who somewhat disapprove of Biden on the economy still voted for House Democrats by 36 points and Senate Democrats by 46.

• Those who gave Biden a "C" grade overall also voted overwhelmingly for Democrats in the House (+29D) and Senate (+35D).

And in the election for your representative in the U.S. House of Representatives, who did you vote for?

In the election for U.S. Senator in [STATE], who did you vote for?



^{**&}quot;Economically persuaded" voters disapprove of Biden's handling of the economy, but voted for at least one Democratic candidate.

Nationwide survey of 5,013 self-reported 2022 voters conducted November 1-November 14, 2022. Vote shares in House, Senate, and Governors' races are adjusted to reflect the estimates of the national popular vote as of November 14, 2022.

For more info, visit navigatorresarch.org.



Ratings of Biden's Performance Are Mixed, But Bright Spots Emerge Among Voters of Color

Three in four (75%) Black Americans give Biden an "A" or "B", as do 53% of AAPI and just under half of Hispanics (48%).

• Among "winning swing" voters, two in three (67%) give him middling ratings of a B, C, or D.

Thinking back over the last two years of Joe Biden as President, what grade would you give him?

		Straight Democrat	Winning Swing*	Straight Republican	Black	Hispanic	Non-Coll	Coll+	AAPI
Α	17%	36	10	1	35	26	12	15	24
В		Passing e": 53% 44	21	2	40	22	16	26	29
С	13	15	24	6	14	16	12	12	18
D	12	3	22	17	6	13	14	12	10
F	36	1	23	73	4	23	47	35	19

^{*&}quot;Winning swing" are 2022 voters who voted for winning Democratic candidates in key Senate, Governor, and House races but hold some historic non-Democratic behavior, including self-reported non-Biden voters in 2020 who often vote for Republicans. "Straight Democratic" and "straight Republican" voters are those who voted for either all Democrats or all Republicans in the elections available to them in 2022. Nationwide survey of 5,013 self-reported 2022 voters conducted November 1-November 14, 2022. Vote shares in House, Senate, and Governors' races are adjusted to reflect the estimates of the national popular vote as of November 14, 2022. For more info, visit navigatorresarch.org.



White

Democratic Successes Deeply Popular Among "Winning Swing" & Biden Economic Disapprovers Persuaded to Vote Democratic

Overwhelming majorities of "winning swing" voters who clinched victories for Democrats in competitive races and of those voters who disapproved of Biden on the economy but voted for a Democrat in 2022 support a range of policies passed by Biden and Democrats.

Below is a list of policies that Biden and Democrats in Congress have passed in the last two years. Please indicate how much you support or oppose each one.

Strongly Somewhat Oppose Overall Winning Swing* Econ. Pers support support The PACT Act, which will strengthen healthcare and benefits for America's toxic-exposed 45 32 13 10 +75+73 veterans and their survivors The "Safer America Plan" which was the first national gun law passed in decades and will reduce gun violence by expanding background checks for purchases under 21 and establishing 26 24 8 +44 +71 +68 a national "red flag" law allowing family and law enforcement to remove guns from someone acting violent or unstable The Inflation Reduction Act, which gives Medicare the power to negotiate lower drug prices, 42 25 26 +41 +68 +71 brings down health insurance premiums, and invests in clean energy like wind and solar power The Bipartisan Infrastructure Law, which will improve roads and bridges, expand power 39 21 32 8 +50 infrastructure, increase passenger and rail access, expand internet access, and improve clean +72 +69 water infrastructure The "American Rescue Plan," which provided economic stimulus during the earlier stages of the 39 27 30 +35 +66 +65 pandemic through \$1,400 checks, vaccine funding, and other pandemic-related responses The CHIPS bill, which invested in domestic semiconductor manufacturing, science research, and 32 32 20 +4716 +42 boosting competition with China

^{**&}quot;Economically persuaded" voters disapprove of Biden's handling of the economy, but voted for at least one Democratic candidate. Nationwide survey of 5,013 self-reported 2022 voters conducted November 1-November 14, 2022. Vote shares in House, Senate, and Governors' races are adjusted to reflect the estimates of the national popular vote as of November 14, 2022. For more info, visit navigatorresarch.org.



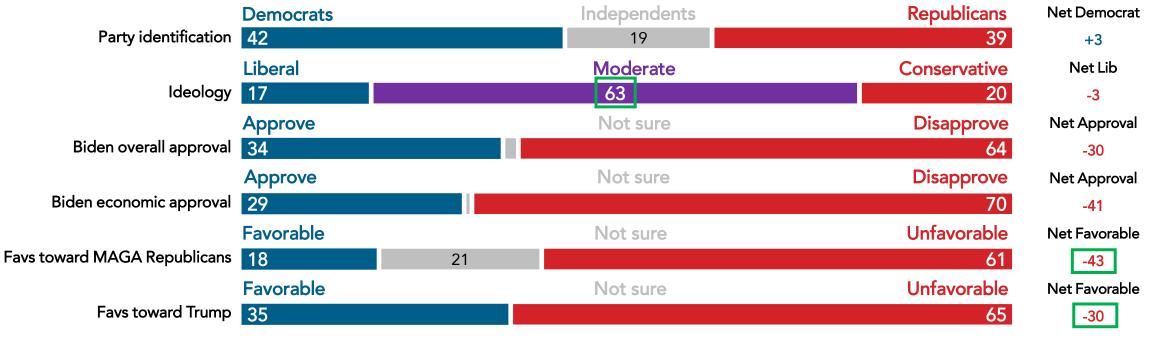
Net Support

^{*&}quot;Winning swing" are 2022 voters who voted for winning Democratic candidates in key Senate, Governor, and House races but hold some historic non-Democratic behavior, including self-reported non-Biden voters in 2020 who often vote for Republicans.

"Winning Swing" Voters Who Supported Democrats in Key Races Were Moderates Who Disapproved of Biden

"Winning swing" voters were largely moderate (63%) with a slight Democratic lean (+3D). They held low approval ratings for Biden overall (net -30) and on the economy (net -41), but were deeply unfavorable toward Republican figures and groups including MAGA Republicans (net -43 favorable) and Donald Trump (net -30 favorable)

<u>Winning Swing Voters:</u> 2022 voters who voted for winning Democratic candidates in key Senate, Governor, and House races but hold some historic non-Democratic behavior, including self-reported non-Biden voters in 2020 and mixed past voting behavior including for Republicans.



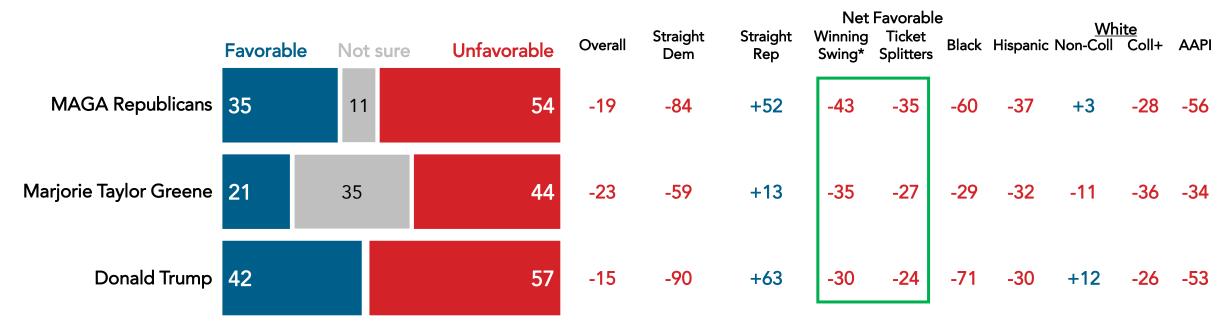


MAGA Republicans, Congresswoman Marjorie Taylor Greene, and Trump Are Unpopular Outside GOP Base

White non-college and straight ticket Republican voters are the only groups to rate MAGA Republicans and Donald Trump favorably; just straight ticket Republican voters rate Marjorie Taylor Greene favorably.

• "Winning swing" (-43) and those who split their tickets between Democrats and Republicans in 2022 (-35) gave MAGA Republicans deeply negative ratings.

Below is a list of people and things. Please indicate whether you have a favorable or unfavorable opinion of each one.



^{*&}quot;Winning swing" are 2022 voters who voted for winning Democratic candidates in key Senate, Governor, and House races but hold some historic non-Democratic behavior, including self-reported non-Biden voters in 2020 who often vote for Republicans. "Straight Democratic" and "straight Republican" voters are those who voted for either all Democrats or all Republicans in the elections available to them in 2022. "Ticket splitters" voted for a mix of Republicans and Democrats. Nationwide survey of 5,013 self-reported 2022 voters conducted November 1-November 14, 2022. Vote shares in House, Senate, and Governors' races are adjusted to reflect the estimates of the national popular vote as of November 14, 2022. For more info, visit navigatorresarch.org.



Both Parties "Out of Touch" in Senate Battleground; "Winning Swing" Describe GOP More As "Dangerous," "Extreme"

Among "winning swing," while just 22% say the Democratic Party is dangerous and 27% say it is extreme, 40% of "winning swing" call the Republican Party "dangerous" and 39% call it "extreme."

Which of the following words apply to the Democratic Party today?

Which of the following words apply to the Republican Party today?

/?		Competitive Senate Seats	Winning Swing*	today?		Competitive Senate Seats	Winning Swing*	
Out of touch	48%	48	42	Dangerous	40%	41	40	
Dangerous	38	38	22	Out of touch	39	41	46	
Extreme	36	38	27	Extreme	37	38	39	
Reasonable	35	35	32	Reasonable	35	35	23	
Trustworthy	25	26	19	Effective	28	31	20	
Effective	24	25	24	Trustworthy	23	23	8	

^{*&}quot;Winning swing" are 2022 voters who voted for winning Democratic candidates in key Senate, Governor, and House races but hold some historic non-Democratic behavior, including self-reported non-Biden voters in 2020 who often vote for Republicans.

Nationwide survey of 5,013 self-reported 2022 voters conducted November 1-November 14, 2022. Vote shares in House, Senate, and Governors' races are adjusted to reflect the estimates of the national popular vote as of November 14, 2022.

For more info, visit navigatorresarch.org.

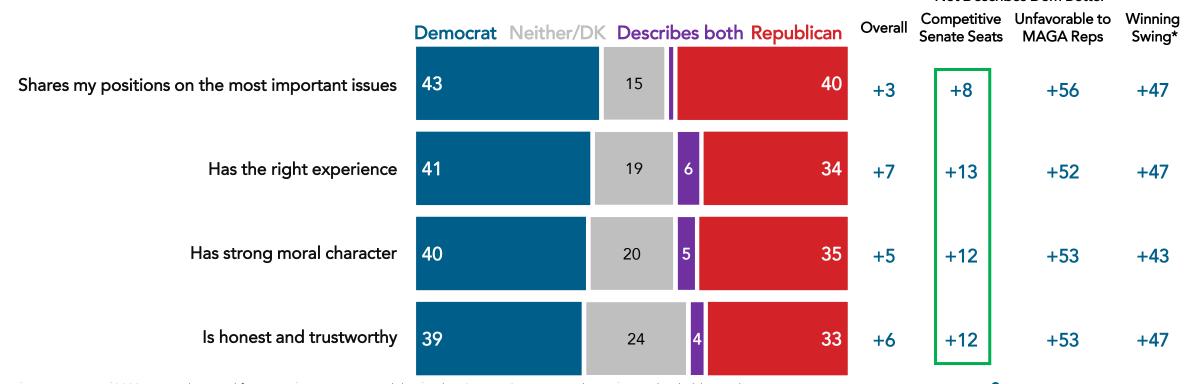


In Senate Battleground and Among Swing, Candidate Quality More of a Reason to Vote for Democrats Than Republicans

Senate voters who were unfavorable to "MAGA Republicans" gave Democratic Senate candidates more than 50-point advantages on a range of positive traits, and those in states with competitive races gave Democrats at least 8-point advantages on each.

Thinking about the candidates running for U.S. Senate from [STATE] this year, please indicate whether you think each one better describes [DEMOCRATIC SENATE CANDIDATE] or [REPUBLICAN SENATE CANDIDATE]?

Net Describes Dem Better



^{*&}quot;Winning swing" are 2022 voters who voted for winning Democratic candidates in key Senate, Governor, and House races but hold some historic non-Democratic behavior, including self-reported non-Biden voters in 2020 who often vote for Republicans.

Nationwide survey of 5,013 self-reported 2022 voters conducted November 1-November 14, 2022. Vote shares in House, Senate, and Governors' races are adjusted to reflect the estimates of the national popular vote as of November 14, 2022.

For more info, visit navigatorresarch.org.





About Navigator

In a world where the news cycle is the length of a tweet, our leaders often lack the real-time public-sentiment analysis to shape the best approaches to talking about the issues that matter the most. Navigator is designed to act as a consistent, flexible, responsive tool to inform policy debates by conducting research and reliable guidance to inform allies, elected leaders, and the press. Navigator is a project led by pollsters from Global Strategy Group and GBAO along with an advisory committee, including: Arkadi Gerney, The Hub Project; Joel Payne, The Hub Project; Christina Reynolds, EMILY's List; Mike Podhorzer, AFL-CIO; Jesse Ferguson, progressive strategist; Navin Nayak, Center for American Progress Action Fund; Stephanie Valencia, EquisLabs; and Melanie Newman, Planned Parenthood Action Fund.

About the Study

Global Strategy Group conducted an online survey of 5,013 registered voters from November 1-November 14, 2022, with respondents recruited from opt-in online panel vendors. Respondents were verified against a voter file and special care was taken to ensure the demographic composition of the sample reflected that of the expected 2022 electorate in the House, Senate, and Governor's races. The vote shares for Democrats and Republicans among self-reported 2022 voters were also adjusted to reflect a preliminary estimate of the actual results of the 2022 elections.

For Press inquiries contact:

press@navigatorresearch.org

To learn more about Navigator:

http://navigatorresearch.org

@NavigatorSurvey on Twitter