
navigator*

Thursday, January 26th

Republican Control of the House of Representatives: A Guide for Advocates







Key Takeaways:

- The most concerning potential House Republican actions are cuts to Social Security and Medicare, repealing the Inflation Reduction Act, and criminalizing doctors who perform abortions.
- Medicare and Social Security are overwhelmingly popular, and Americans trust Biden and Democrats over Republicans on protecting both programs by double-digit margins.
- On what would have been the 50th anniversary of *Roe v. Wade*, clear majorities of Americans identify as pro-choice, think abortion should be legal, and disapprove of the Supreme Court's decision to overturn *Roe*.



Just One in Four Say a Republican House Will Leave the Country Better Off; Disapprove of House GOP By 20 Points

Among independents, just 15% believe the country will be better off a year from now with Republicans in control of the House, and they disapprove of Republicans in Congress by 42 points (20% approve/62% disapprove).

45

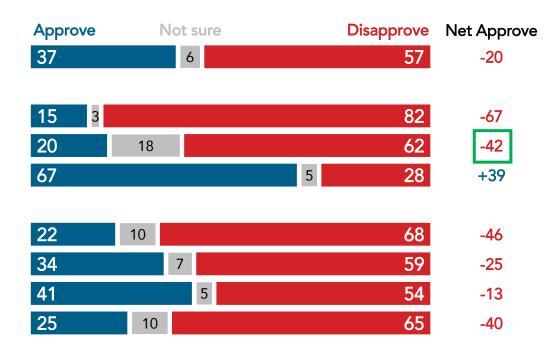
-29

With Republicans in control of the House... thinking ahead to a year from now, do you think the country will be...

Better off than About the same as Not Worse off than **Net Better Off** it is right now it is right now sure it is right now Overall 25 -9 -49 29 55 Democrats 6 10 Independents 15 37 31 17 -16 5 10 Republicans 49 36 +39 -39 Black 31 12 48 34 -17 Hispanic 36 White 29 33 30 8 -1

16

Do you approve or disapprove of the way Republicans in Congress are handling their jobs?





AAPI

Cuts to Medicare/Social Security, Repealing Inflation Reduction Act, and Criminalizing Abortion Dominate GOP House Concerns

Over half of all Americans say they are "very concerned" about potential cuts to Medicare and Social Security.

• Nearly half of Republicans and more than three in five non-college whites are concerned about cuts to those programs; college-educated whites are also concerned about repealing the Inflation Reduction Act and criminalizing doctors who perform abortions.

Below is a list of criticisms some have made about actions the Republican-led House has already taken, bills they have already passed, and actions they are likely to take in the near future. Please indicate how concerning you find each statement.

Total Concerning

Top 10 of 16 tested	Very	Somewhat	Don't	Not						Non-	vnite -
*/** Split sample	concernin	ng concerning	believe	concerni	ng	Overall	Dem	Ind	Rep	Coll	Coll
*They will make major cuts to Medicare that people have worked a lifetime to earn	53		15	18 1	4	68	89	63	45	63	68
*They will make major cuts to Social Security that people rely on as they age	53		18	17 1	2	70	91	61	48	65	69
**They will make major cuts to Social Security that people rely on as they age, so they can fund tax breaks for wealthy people and big corporations	52		16	21 1	1	68	88	70	45	64	65
**They will end the Medicare guarantee, putting at risk the retirement that people have worked a lifetime to earn	51		16	18 1	5	67	90	67	41	62	67
They want to repeal the Inflation Reduction Act, which will let drug companies go back to charging seniors more than \$2,000/year for prescription drugs and reinstate the ban on Medicare negotiating for lower drug prices	45	2	20 1	4 2	21	64	85	66	39	57	65
They passed legislation that could subject doctors who perform abortions to criminal penalties		1	9 9	2	28	63	86	64	35	57	64
They will freeze all federal spending at 2022 levels, meaning tens of billions of dollars in cuts to things like hiring more border patrol agents and to food and anti-poverty programs for kids		21	19	2	21	61	83	57	36	56	59
They will stop any and all investigations into the January 6 th , 2021 attack on the Capito and the events leading up to it and instead investigate the House investigation itself		14	12	3	5	53	85	44	19	44	56
They are going to put extreme MAGA Republicans like Marjorie Taylor Greene on key committees and in key roles with significant power in running our government	39	18	12	3	1	57	85	51	26	50	59
They voted to defund the IRS, preventing it from holding wealthy tax cheats accountable	39	18	14	2	9	57	82	55	29	49	58



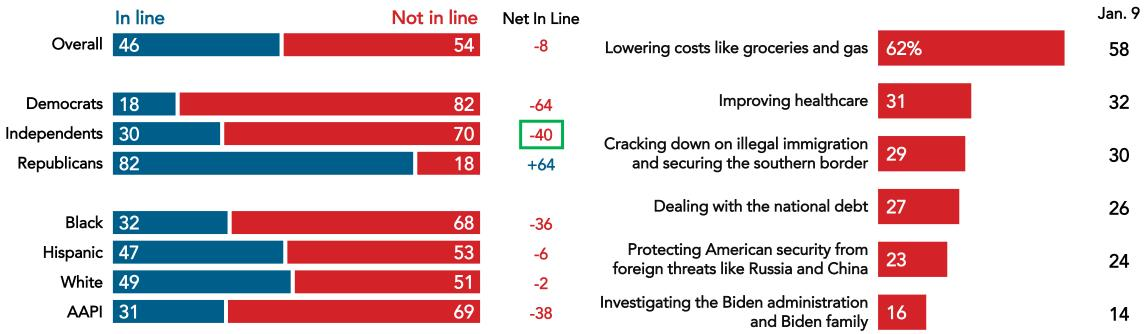
Majorities Say Congressional GOP Priorities Out of Line With Their Own; Investigating Biden Is Not a Priority for Americans

By a 40-point margin, independents say that Republicans' priorities are not in line with their priorities.

 Only 16% of Americans say that "investigating the Biden administration and Biden family" is one of their top two priorities, consistent with findings from early January.

Having seen this list...would you say Republicans in Congress' priorities are in line or not in line with your priorities?

As you may or may not know, Republicans won control of the House in the November 2022 elections. Below is a list of issues some may want them to prioritize. Please select up to two that they should focus on.





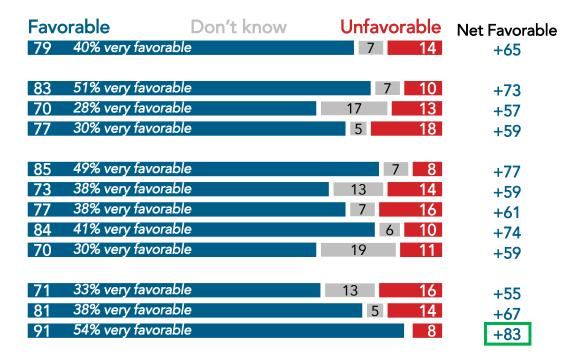
Americans Hold Overwhelmingly Favorable Attitudes Toward Social Security and Medicare

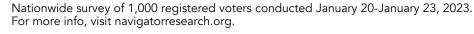
Majorities across party, race, and age hold favorable opinions of both Social Security and Medicare, but seniors express the most favorable views (+89 favorable on Social Security, +83 favorable on Medicare).

Please indicate how favorable or unfavorable you are to: Social Security.

Please indicate how favorable or unfavorable you are to: Medicare.

	Favo	orable	Don't kn	ow Ur	nfavorable	Net Favorable
Overall	80	45% very	favorable		5 15	+65
Democrats	83	51% very	favorable		6 11	+72
Independents		35% very			11 16	+57
Republicans				_	3 18	+61
Republicans	17	40 /6 Very	Tavorable		3 10	+01
Black	78	46% very	favorable		7 15	+63
Hispanic	77	41% very	favorable		5 18	+59
White non-college	77	43% very	favorable		6 17	+60
White college	86	50% very	favorable		4 10	+76
AAPI	77	37% very	favorable		8 15	+62
18-44	70	36% very	favorable	9	21	+49
45-64	82	46% very	favorable		4 14	+68
65+	94	59% very	favorable		5	+89







Biden and Democrats More Trusted on a Range of Issues Related to Social Security & Medicare, Health Care, and Retirement

Independents trust Biden and Democrats by double-digit margins on looking out for seniors (+23), protecting seniors' retirement (+20), health care (+19), and protecting Social Security and Medicare (+10).

Below is a list of issues. Please indicate who you trust more to handle each one.

*/** Split sample	Joe Biden and the Democratic Party	Don't know	The Republican Party	Net Overall	Biden and Dem	Democra Ind	ats Rep
Health care	51	13	36	+15	+81	+19	-61
*Looking out for seniors	50	14	36	+14	+77	+23	-62
*Protecting Social Security and Medicare	49	14	37	+12	+75	+10	-62
**Protecting seniors' retirement	48	16	36	+12	+80	+20	-66
**Reforming Social Security and Medicare	47	19	34	+13	+76	+9	-57

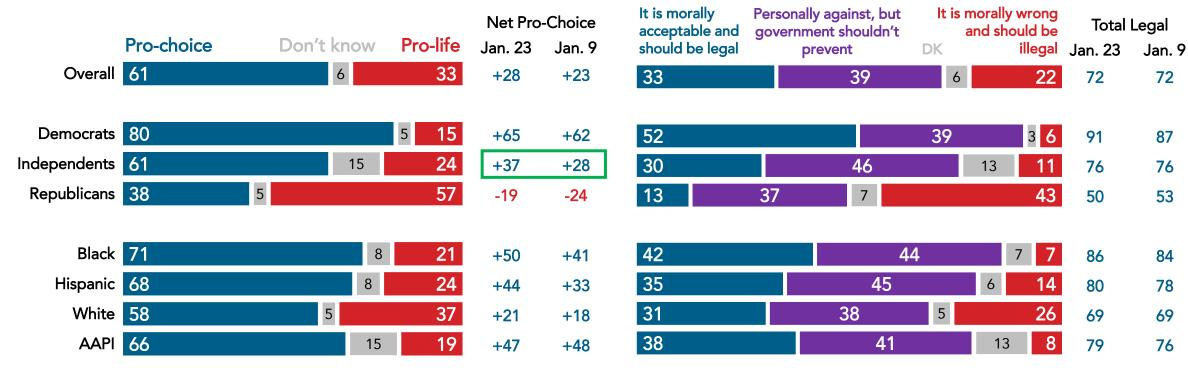


On What Would Have Been *Roe's* 50th Anniversary, Majorities Continue to Be Pro-Choice and Say Abortion Should Be Legal

Large majorities of Democrats (net +65 pro-choice), independents (+37), and every racial and ethnic group describe themselves as pro-choice and say abortion should be legal.

When it comes to the issue of abortion, which of the following best describes your position?

Which one of the following statements comes closest to describing how you feel about the issue of abortion?

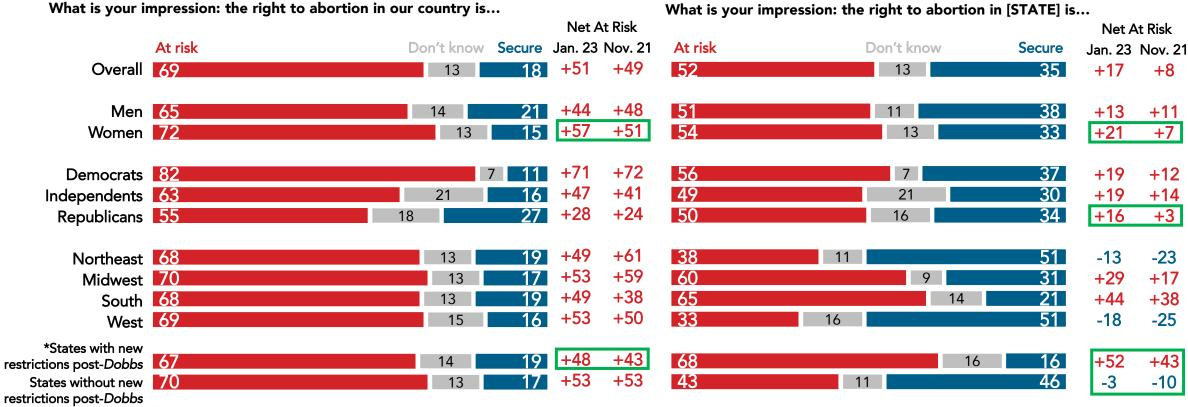




Majorities Continue to Perceive Threats to Statewide and National Abortion Rights

There has been a 9-point net increase in perceptions of state-level risks to abortion rights since mid-November.

• Americans living in the South (65%) and Midwest (60%) are most likely to say the right to an abortion in their state is at risk, and 68% of those in states with new restrictions following the overturning of *Roe* say the right to an abortion is at risk in their state.



^{*&}quot;States with new restrictions post-Dobbs" include those in Alabama, Arizona, Arkansas, Florida, Georgia, Idaho, Kentucky, Louisiana, Mississippi, Missouri, North Carolina, Oklahoma, South Dakota, Tennessee, Texas, Utah, and West Virginia.

Nationwide surveys of registered voters; Each wave represents approximately 1,000 interviews taken over the prior three-five days. Latest wave conducted January 20-January 23, 2023. For more info, visit navigatorresearch.org

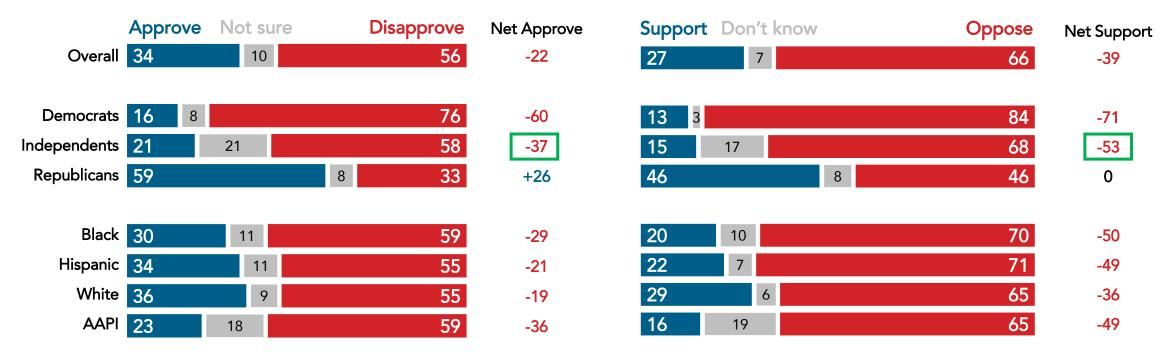


Nearly Three in Five Continue to Disapprove of the Supreme Court's Decision to Overturn *Roe*, Even More Oppose a Ban

Majorities of independents both disapprove of the Supreme Court's decision to overturn *Roe v. Wade* (58%) and oppose a nationwide abortion ban (68%).

As you may know, the Supreme Court decided to overturn *Roe v. Wade*, eliminating the federal right to an abortion as a result. Do you approve or disapprove of the Supreme Court eliminating federal protections for abortion?

Do you support or oppose a nationwide ban on abortion?







About Navigator

In a world where the news cycle is the length of a tweet, our leaders often lack the real-time public-sentiment analysis to shape the best approaches to talking about the issues that matter the most. Navigator is designed to act as a consistent, flexible, responsive tool to inform policy debates by conducting research and reliable guidance to inform allies, elected leaders, and the press. Navigator is a project led by pollsters from Global Strategy Group and GBAO along with an advisory committee, including: Jessica Floyd, The Hub Project; Christina Reynolds, EMILY's List; Mike Podhorzer, AFL-CIO; Jesse Ferguson, progressive strategist; Navin Nayak, Center for American Progress Action Fund; Stephanie Valencia, EquisLabs; and Melanie Newman, Planned Parenthood Action Fund.

About the Study

Global Strategy Group conducted public opinion surveys among a sample of 1,000 registered voters from January 20-January 23, 2023. 100 additional interviews were conducted among Hispanic voters. 75 additional interviews were conducted among Asian American and Pacific Islander voters. 100 additional interviews were conducted among African American voters. 100 additional interviews were conducted among independent voters. The survey was conducted online, recruiting respondents from an opt-in online panel vendor. Respondents were verified against a voter file and special care was taken to ensure the demographic composition of our sample matched that of the national registered voter population across a variety of demographic variables.

For Press inquiries contact:

press@navigatorresearch.org

To learn more about Navigator:

http://navigatorresearch.org

@NavigatorSurvey on Twitter